<u>Title</u>

Variability in seeds' physicochemical characteristics, germination and seedling growth within and between two French *Populus nigra* populations

Running title

Populus nigra seed composition structure and variability

<u>Auteurs</u>

Marlène Lefebvre, Marc Villar, Nathalie Boizot, Armelle Delile, Benjamin Dimouro, Anne-Marie Lomelech, Caroline Teyssier

INRAé, ONF, BioForA, F-45075 Orléans, France INRAé, GBFor, F-45075 Orléans, France University of Bordeaux, Centre de Génomique Fonctionnelle, Plateforme Protéome, Bordeaux, France

Corresponding author : INRAE, UMR BioForA, 2163 Avenue de la Pomme de Pin, CS 4001, Ardon, F-45075 Orléans Cedex 2, France, Phone : (+33)2 38 41 78 23, e-mail: caroline.teyssier@.inrae.fr

Keywords

biochemical composition; germination; *Populus nigra*; recalcitrant; seed; seed size variation trait; seed structure

Abstract

To improve understanding of the physiology, ecology and regeneration requirements of black poplar (*Populus nigra*), a severely endangered tree species in Europe, we analysed the biochemical composition of seeds from 20 families derived from open pollination of 20 trees in two contrasting environments in France, along the Drôme and Loire rivers. Significant between-family differences were detected. Total lipid contents differed qualitatively between seed of the two populations and were higher in Drôme population (214 \pm 29.8 versus 172.72 ± 19.77 mg.g⁻¹ dw). Soluble sugars were less abundant in seeds of the Drôme population (78.78 \pm 10.01 versus 104.10 ± 25.32 mg.g⁻¹ dw). The protein content (322 \pm 74.3 mg.g⁻¹ dw) and quantity of reserve proteins did not differ between seeds of the two populations. Measurements in three consecutive years showed that seeds of the Loire population had significantly higher dry weight (0.69 \pm 0.10 versus 0.45 \pm 0.10 mg.g⁻¹ dw), but this did not significantly affect the germination rate or root growth of the seedlings measured 5 days after sowing. However, one group of Loire seedlings had substantially longer juvenile roots than another group. Overall, the results suggest that intrinsic qualities of the seeds are not critical factors in early stages and in selection pressure of the species' life cycle and recruitment.

Introduction

The European black poplar, *Populus nigra* L., is a dioecious, heliophilous species of the Salicaceae that inhabits the riparian softwood forest ecosystems on floodplains in a large area, ranging from western and southern Europe to west Asia and North Africa (http://www.euforgen.org/species/populus-nigra/). The species was identified by Gurnell and Petts (2006) as an ecosystem engineer that contributes to the shaping of fluvial systems, as its life history and ecology are closely related to river patterns and processes (Karrenberg *et al.*, 2002; Corenblit *et al.*, 2014).

Black poplar is one of the most endangered tree species in Europe, and there are two major threats to its genetic resources (Lefèvre *et al.*, 2001). First, alteration of riparian ecosystems by human activities, including regulation of floods with hydraulic engineering, has impaired its regeneration capacities and favoured succession transition from pioneer salicaceous stands to hardwood forests (e.g. Nilsson *et al.*, 2005; Kondolf *et al.*, 2007). Second, introgression from other *Populus spp.* poses threats, as a few cultivars can strongly contribute to its pollen and seed pools (Vanden-Broeck *et al.*, 2005; Chenault *et al.*, 2011).

Populus nigra usually forms local populations by colonizing open areas with alluvial soils. Its regeneration sexual, seed-mediated reproduction is essential for the gene flow and recombination required for maintenance or enhancement of its natural populations' genetic variation, disease resistance and adaptation to environmental changes (Barsoum et al., 2004; Fady et al., 2015). However, in disturbed fluvial systems its regeneration is facilitated by high capacity for vegetative propagation, as reviewed by Chenault et al. (2011). The species' seeds are disseminated through wind and water, rapidly lose viability (Gosling, 2007; Kim, 2018), and have highly specific environmental requirements for germination. Large quantities of seeds are produced, mainly in May (in temperate Europe), coinciding with post-flood periods when freshly deposited, moist sediments are available for colonization (Karrenberg et al., 2002). This relationship between its life cycle and hydrological conditions has been described as the "biogeomorphological life cycle of Populus nigra" by Corenblit et al. (2014). The first two months after germination are critical for establishment of the seedlings, which require

high soil moisture contents, so their roots must be able to grow down as rapidly as the water table recedes, according to the recruitment box model of Mahoney and Rood (1998). The seedlings may face many life-threatening stresses or disturbances during their first year of growth, including drought in summer, and prolonged inundation, burial or uprooting in the following autumn and winter (Mahoney and Rood, 1998; Corenblit *et al.*, 2014). Thus, successful regeneration does not occur every year, and there is often strong age structure in natural stands, reflecting the flooding history (Wintenberger *et al.*, 2019).

Black poplar trees reach the reproductive stage when they are 8-10 years old. In early spring (March), male and female trees produce flowers clustered in pendulous catkins. The female catkin is composed of 38-53 flowers and the ovary contains 10-13 ovules (Zsuffa, 1974; Karrenberg and Suter, 2003; Vanden Broeck *et al.*, 2012 and personal data). Black poplar and other *Populus* species are prolific producers of seeds ('seed rain'). A single mature female tree can produce thousands or even millions of seeds annually (Karrenberg and Suter, 2003).

Hence, *Populus* seed are small (Stanton and Villar, 1996). For example, Zsuffa (1974) and Karrenberg and Suter (2003) found that mean masses of *Populus nigra* seeds collected were 0.69 (sites of unknown origin) and 0.80 ± 0.05 mg (from northern Italy), respectively. However, available data are limited, and Karrenberg *et al.* (2002) found that seed masses vary by at least two orders of magnitude within the Salicaceae. The timing and duration of the seed release period of *Populus* (and other) species can also vary substantially, depending on environmental factors including photoperiod, atmospheric temperature and precipitation (Mahoney and Rood, 1998; Stella *et al.*, 2006). For example, these phenological parameters may vary by up to 6-8 weeks in *Populus nigra* populations in temperate Europe.

Fresh *Populus* nigra seeds are not dormant, germinate immediately with high proportions (ca. 80-90%) according to several studies (Van Splunder *et al.*, 1995; Foussadier, 1998; Guilloy-Froget *et al.*, 2002; Karrenberg and Suter, 2003; González *et al.*, 2016). However, the temperature during their maturation has been shown to influence their germination parameters in both controlled crossing experiments (Dewan *et al.*, 2018) and natural conditions (Bourgeois and González, 2019).

Poplar seeds have been previously classified as recalcitrant (Gosling, 2007) since they have low tolerance of dehydration, relatively high water contents at maturity, and high metabolic activity at dehiscence. Hence, only current-year seeds can germinate and no seed bank of the species forms. For example, in a recent study, only four seeds (all of which were non-viable) were detected in surveys of 182 sampling spots (1 m x 1 m) in an alluvial bar in the middle Loire during August and September of four consecutive years (Greulich et al., 2019). The short viability of *Populus spp.* seeds has negative consequences for breeding and genetic conservation programs (Muller et al., 1982; Stanton and Villar, 1996). Hence, attempts have been recently made to address these problems and identify optimum protocols for ex situ seed conservation (Suszka et al., 2014; Michalak et al., 2015; Pawłowski et al., 2019). Following demonstrations that they can be stored up to several years in specific conditions, seeds of the species have been re-classified as intermediate between orthodox seeds, which can withstand dehydration to water contents as low as 50 mg.g-1 (Roberts, 1973), and recalcitrant seeds (Bonner, 2008; Suszka et al., 2014; Michalak et al., 2015). However, more information about their desiccation tolerance and associated ecological processes would be valuable. Moreover, little information is available on the chemical constitution of seeds of tree species, including those widely used for wood production, and we have found no published information on the protein, carbohydrate and lipid compositions of *Populus nigra* seeds.

Thus, the main objectives of this study were to increase knowledge of the physiological and ecological characteristics of *Populus nigra* seeds collected from natural populations. For this purpose, we collected seeds during three consecutive years from 10 trees in natural stands of each of two distinct populations. One population is located in floodplains of the middle Loire, in the northwest part of the Atlantic biogeographic region of France, and the other along the river Drôme (a tributary of the lower Rhône) in the Mediterranean region. Substantial phenotypic differences between seeds from the two populations prompted more investigations. Two objectives were to characterize their biochemical composition and identify relationships (if any) between their composition and germination or early seedling growth at both intra- and inter-population levels.

Materials and methods

Plant material

Seeds were collected from 10 trees in each of two genetically differentiated populations (Faivre-Rampant, 2016). One, designated the Drôme population, is located on floodplains of the River Drôme in the Ramières du Val de Drôme National Nature Reserve. The other, designated the Loire population, is located on floodplains of middle reaches of the River Loire in Guilly and the Saint-Mesmin National Nature Reserve. These sites are in areas of France with contrasting European climates (Table 1). Hereafter, the seed lot collected from each tree is referred to as a 'family', and materials (trees, seeds or seedlings) collected or derived from the Drôme and Loire populations are respectively referred to as Drôme and Loire materials. The sampled trees in the Drôme and Loire populations were respectively designated D11-20 and L01-10. At harvesting time in May, capsules ready to split were collected, placed in paper bags tagged with a label showing the tree they were collected from and kept at room temperature. They were then separated from cotton and used fresh or frozen (at -80°C) until analysis. Capsules used for water content measurements were kept in closed plastic bags until measurement a few hours later.

Table 1: Geoclimatic data for the two sites. Data used to calculate the mean annual temperature were collected during 1971–2000 and provided by Météo-France. For 2018, data were collected from meteorological stations near sites of the populations. Temp.: temperature.

Population	GPS coordinates	Mean annual temp. 2018 (°C)	Minimum temp. 2018 (°C)	Maximum temp. 2018 (°C)	Mean annual temp. 1971- 2000 (°C)
Drôme	44°44′34.0′′N 4°56′37.89′′E	13.8	-9.3	37.7	12.7
Loire	47°48'43.8"N 2°17'34.4"E and 47°53'9.7"N 1°50'49.2"E	12.4	-2.2	29.7	10.9

Light microscopy

Freshly dissected seeds were observed under a light stereomicroscope (M125, LEICA, Wetzlar, Germany), and 45 images were taken with varying foci and maximum intensity to reconstruct 3D images.

Fresh weight (fw), dry weight (dw), and water content

In 2017, 2018 and 2019, three samples of 500 seeds were collected from each selected tree (Supplementary Table 1) to determine their dry weights (dw) after oven-drying at 70°C for 24 h (Teyssier *et al.*, 2011), which were doubled to obtain 1000-seed weights (P1000 values). In 2019, five samples of fresh Loire seeds (10 replicates with 33 to 50 seeds per tree) were immediately weighed to estimate their fresh weight (fw), then their water content was calculated as (fw-dw)/dw and expressed as g $H_2O.g^{-1}$ dw (Dronne *et al.*, 1997).

Determination of total protein content

Total proteins were extracted, electrophoretically separated and quantified as described by Teyssier et al. (2014). Briefly, total proteins were extracted from five biological replicates of seeds (20-30 mg fw of frozen material harvested in May 2018) with 0.5 mL of lysis buffer (10 % (v/v) glycerol; 2 % (w/v) SDS; 5 % (v/v) β -mercapto-ethanol; 2 % (w/v) poly(vinyl) polypyrrolidone; 50 mM Tris pH 6.8). The samples were incubated for 5 min at 95 °C, and extracted twice. Protein concentrations in the extracts were assessed by Bradford assays with BSA (Bovine Serum Albumin) as a standard, and results were expressed as soluble protein content in $\mu g.g^{-1}$ dw. Protein profiles were obtained by separating proteins in the extracts by sodium dodecyl sulphate-polyacrylamide gel electrophoresis (SDS-PAGE) with a 12-20% acrylamide gradient, then staining with colloidal Coomassie Brilliant Blue G-250 (CBB-G).

Protein identification by mass spectrometry

Storage proteins, were identified and quantified by liquid chromatography-tandem mass spectrometry (LC-MS/MS) analysis of the crude extracts. Three biological replicates of each type of sample (Loire and Drôme seeds) were analysed following Gautier et al. (2018). Briefly, each protein sample was loaded onto an SDS-PAGE gel and digested with trypsin. The eluted peptide mixture was analysed using an Ultimate 3000 nanoLC system (Dionex, Amsterdam, The Netherlands) equipped with a C18 PepMapTM trap column (LC Packings) coupled to an Electrospray Q-Exactive quadrupole Orbitrap mass spectrometer (Thermo Fisher Scientific, San Jose, USA). Proteins were identified by SEQUEST searches, implemented via Proteome Discoverer 1.4 (Thermo Fisher Scientific Inc.), against a *Populus trichocarpa* database from NCBI (NR_190603_Populus_trichocarpa.fasta, 68453 entries).

Quantification of carbohydrates

Soluble carbohydrates and starch were identified and/or quantified following Gautier et al. (2018 and 2019). Briefly, ethanolic supernatants of powdered extract from 20 mg dw samples of seeds harvested in May 2018) were purified using activated charcoal (Merck) and poly(vinylpolypyrrolidone) (PVPP, Sigma), dried, suspended in water and injected into a Chromaster HPLC system (VWR-Hitachi) equipped with a RezexTM RPM-Monosaccharide Pb⁺² (8%) column (Phenomenex), then eluted with ultrapure H₂O at a flow rate of 0.6 mL.min⁻¹. Carbohydrates in the eluates were quantitatively detected with an ELSD 85 detector (VWR Hitachi) and the peak areas were electronically integrated using OpenLAB CDS EZChrom

(Agilent). Carbohydrates were identified by co-elution with standards (Sigma), quantified from calibration curves and expressed in mg.g⁻¹ dw. Starch contents of the samples were determined, in glucose equivalents, by analysing amyloglucosidase hydrolysates of residual pellets of the extracts after soluble carbohydrate extraction (Gautier *et al.*, 2019). Each sample was assayed in triplicate, and means obtained from three replicates ± SD are presented.

Determination of total lipid contents

Total lipids were assayed by a colorimetric method involving use of sulpho-phospho-vanillin originally applied in animal analyses (Cheng *et al.*, 2011) with adaptation for seeds. Five replicates of each sample (25 mg dw of seeds harvested in May 2018) were crushed with 0.5 ml of 1:2 (v/v) chloroform:methanol using a stainless steel grinding ball. Mixtures of 98% sulphuric acid (v/v) and extracted samples or witness (sun oil) were incubated for 2 min at 90°C before and after addition of vanillin reagent. The absorbance of each mixture at 520 nm was then measured using a Multiskan Spectrum spectrophotometer (Thermo Fisher Scientific) in a 96-well plate and used to calculate each sample's lipid content in mg.g $^{-1}$ dw.

Germination trials and measurement of seedlings' root lengths

For seedling analyses, seeds were stored at 3°C for at most 14 days after harvest (Supplementary Table 1), then sown by placing sets of 100 per family on wet filter paper in glass Petri dishes. After incubation for two days in a climate chamber (24 h at 25°C under day light), the number of germinated seeds was counted. This experiment was repeated with seeds collected from the same trees in 2017, 2018 and 2019. In addition, lengths of the roots of 38-55 seedlings per family were measured 5 days after the beginning of the trial, using a graduated, ruler in 2019.

Statistical analysis

R version 3.6 (© 2009-2019 RStudio, Inc.) was used for all statistical analysis. For analyses of differences among families and between populations in measured variables of the seeds or seedlings' dw, protein, lipid and carbohydrate contents, and root length, we applied mixed models with Ime4 and ImerTest packages (Bates *et al.*, 2014). This was done by considering genetic differences between families as random effects nested in fixed population (Loire or Drôme) effects. A mixed model was also used to assess effects of sampling year on P1000 values, with family as a random effect nested in population as a fixed effect and year (2017, 2018 or 2019) as a random effect. Data presented in x ± y format are means and SD. To explore and visualize correlations between families or populations and the measured variables, the data were subjected to Principal Component Analysis (PCA) with FactoMine R and Factoextra packages (Lê *et al.*, 2008).

Results

Seed structure and biochemical composition

Populus nigra seeds are small (less than 1 mm long), thin and develop in capsules grouped in catkins (Fig. 1). The average fw and dw of those we collected were 2.11 ± 0.30 and 0.85 ± 0.10 mg, respectively (Table 2). Their water content at maturity was about 1.5 mg $H_2O.mg^{-1}$ dw, corresponding to 59.7% and 150% of their fresh and dry weights, respectively.

Each seed consists of a thin, permeable and protective seed coat (testa) enclosing a yellowish green embryo composed of two cotyledons (which contain the nutrient reserves, as there is no endosperm), a hypocotyl and a radicle (Fig. 1B-E). The embryo accounts for almost all of the total seed weight. A few days after germination, the thick cotyledons provide the developing seedling with photosynthesis capacity (Fig. 1F), so they are classified as epigeal with reserve type.

Protein, lipid and carbohydrate contents of the seeds accounted for ca. 44, 39 and 18% of their dry weight (Table 2). The protein profile was analysed from the crude protein extract of seeds. Its SDS-PAGE analysis resulted in bands indicative of more than 15 distinct major proteins, with masses ranging from 10 to 100 kDa (Fig. 2). These included some with electrophoretic mobility and apparent masses reminiscent of vicilin-like, legumin-like, and (most abundantly) albumin 2 storage proteins, the presence of which was confirmed by mass spectrometric analysis of the total protein extracts (Table 2). No visible differences in abundance of any storage proteins were observed between Drôme and Loire seeds (Table 3).

The seeds had high sucrose contents (88.4 mg.g⁻¹ dw), very low levels of several other soluble carbohydrates (<1.5 mg.g⁻¹ fw of glucose, myo-inositol, fructose, raffinose) and barely detectable levels of stachyose.

Table 2: Biochemical and physiological characteristics of seeds from the Drôme and Loire *Populus nigra* populations. The seeds were harvested in 2018 if not otherwise indicated.

	Al	l sit	tes	[Drô	me	Lo	ire		Family effect	Population effect
dw	0.57	±	0.16	0.45	±	0.10	0.69	±	0.10	***	***
dw (2019)	0.85	±	0.15	n.d.a		n.d.	0.85	±	0.15	***	***
fw (2019)	2.11	±	0.31	n.d.		n.d.	2.11	±	0.31	***	b
WC (2019)	1.50	±	0.24	n.d.		n.d.	1.50	±	0.24	***	b
proteins	322. 13	±	74.3	323.59) <u>+</u>	83.0 2	320.66	±	65.2 5	***	_
lipid	193.61	±	32.8	214.49) <u>+</u>	29.78	172.72	±	19.77	***	***
carbohydrates	91.83	±	23	78.78	±	10.01	104.10	±	25.32	***	**
fructose	0.46	±	0.3	0.34	±	0.22	0.57	±	0.29	***	*
glucose	1.44	±	0.8	1.16	±	0.50	1.72	±	1.02	***	
myo inositol	0.67	±	0.2	0.64	±	0.16	0.71	±	0.28	***	
saccharose	88.4 1	±	22.8	76.1 <mark>4</mark>	±	10.39	100.69	±	25.3 1	***	**
raffinose	0.41	±	0.2	0.51	±	0.20	0.31	±	0.11	***	**
stachyose	0.05	±	0.1	0.00	±	0.00	0.09	±	0.20	C	C
starch	0.39	±	0.17	0.30	±	0.08	0.48	±	0.19	**	***

Means obtained from analyses of 20 families (seeds collected from 10 trees at each site), n = 3 for carbohydrate, n = 5 for total proteins and total lipids and n = 5 for dw (dry weight) determination. Values are given in mg.g ⁻¹ dw ±SE, except for dw and fw (fresh weight) they are then in mg.seed⁻¹. Asterisks indicate significant effects (between-family and between-population differences) (***, P<0.001; **, P<0.01; *, P<0.05). ^a: not determined. ^b: not calculable as only Loire seeds were analyzed for this parameter. ^c: no statistical analysis possible since this sugar was only detected in two families. WC: water content.




Fig. 1: Anatomical structure of *Populus nigra* seeds at harvest time. **A** Global view of catkins releasing the cottonseeds. **B** Two full seeds out from the capsule, without the cotton. **C** Seed with seed coat partly removed. **D** and **E** Naked seed without seed coat. **F** 10-day-old seedling, with the two spatula-shaped cotyledons and two young leaves. Letters in the photos indicate the following structures: c, cotyledon; ca, catkin; co, cotton; cp, capsule; h, hypocotyl; r, radicle; sc, seed coat; se, seed. Scale bars represent 0.5 mm (B, C, D, E).

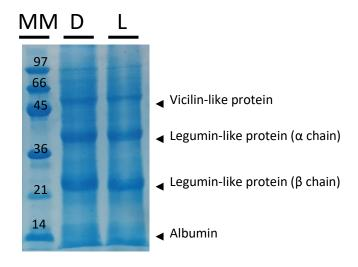


Fig. 2: Representative SDS-PAGE gel showing a total protein profile obtained from matured poplar seeds from tree families at the Drôme (lane D) or Loire (lane L) site. Molecular masses (kDa) of reference protein markers are indicated (lane MM). Arrows show bands corresponding to storage proteins identified by mass spectrometry.

Table 3: Identification by mass spectrometry of storage proteins in *Populus nigra* seeds. The protein assignments and accession numbers were retrieved from the *Populus trichocarpa* database (NCBI, Populus trichocarpa (taxid:3694)). All descriptors were obtained from analyses of *Populus trichocarpa* material.

Description	Accession	% cov.	# AAs	MW [kDa]	Abund. Drôme	Abund. Loire
2S-albumin	PNT13296.1	18	148	17.1	2.29E+08	2.16E+08
legumin A (11S-globulin)	PNT38121.2	44	527	59.3	3.92E+08	5.03E+08
legumin B (11S-globulin)	PNS89766.1	49	487	55.1	3.09E+08	3.82E+08
11S globulin protein 2	XP_002306851.3	36	512	58	2.24E+08	2.59E+08
legumin B (11S-globulin)	XP_006370926.2	48	495	56	1.60E+08	1.80E+08
legumin B (11S-globulin)	PNS89767.1	67	494	56	1.05E+08	1.01E+08
vicilin-like peptides 2-1	XP_006383667.2	36	597	67	1.81E+08	1.59E+08
vicilin-like protein	XP_006380750.1	34	694	83	7.31E+07	7.03E+07
vicilin-like protein	PNT19762.1	37	486	54.9	6.94E+07	6.78E+07
bark storage protein A	ABK95364.1	11	339	36.4	6.36E+07	4.56E+07

% cov.: The percentage of the sequence covered by sequences identified in the included searches. MW [kDa]: Molecular weight of the protein. # AAs: Length of the protein sequence. Abund.: abundance.

Genetic diversity

As we collected seeds from 10 trees from each of two distinct populations, our data allow estimation of the variability of measured traits at both intra- and inter-population levels (Table 2). We detected larger ranges of carbohydrate contents of seeds per unit mass among Loire families (63.8-157 mg.g⁻¹) than among Drôme families (59.6-102 mg.g⁻¹), and the opposite pattern for their lipid contents (135-218 and 167-276 mg.g⁻¹, respectively). However, seeds of the two populations had large and similar variations in protein contents (Supplementary Fig. 1). Thus, population effects were detected in contents of carbohydrates (largely due to differences in fructose, saccharose and raffinose contents) and lipids, but not protein contents (Table 2). The first two Principal Components obtained from PCA accounted for 76.3% of the observed variance in these variables. P1000 was highly positively correlated with carbohydrate contents and both of these traits were negatively correlated with lipid contents. Protein content did not seem to be correlated with any of the other three traits (Fig. 3). The Loire seeds had higher P1000 values and carbohydrate contents, but lower lipid contents, than Drôme seeds. Elliptical envelopes of positions of the two populations in the PCA score plot overlapped, due to the similarity in their protein contents (Table 2) and large differences in scores between some families of the same population, especially the Drôme population.

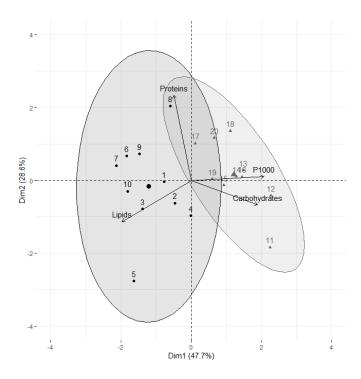


Fig. 3: Distributions of carbohydrate, lipid and protein components in the score plot for Principal Components 1 and 2 obtained from Principal Component Analysis and their contributions to explanation of the total variability of P1000 vales of the Drôme (closed circles and black ellipse) and Loire (triangles and grey ellipse) populations in 2018. n=3-5 per half-seed family depending on the biochemical parameter.

Variation among years in seeds' dry mass and germination traits

P1000 values obtained for seeds collected in 2017, 2018 and 2019 varied among the three years (χ^2 =144.52, p<0.001), with a highly significant population effect (t=6.019, p<0.001) and family effect (χ^2 =128.7, p<0.001). Seeds of all Loire families were heavier in 2019 than in 2018 and 2017, but the patterns of between-year differences in P1000 values of the Drôme seeds were less clear and varied among the-families (Fig. 4). During the germination tests, the seedlings of different families were grown in Petri dishes under recommended cultural practices in order to determine the impact on growth among family. In germination tests, the germination rate varied between 0.85 and 1.0, depending on the family and year. Measurements of the roots of seedlings that developed from the germinated seeds 5 days after the beginning of the test in 2019 (with sets of 37-52 seedlings per family) revealed significant variations in their lengths within and between families (χ^2 =57.6, p<0.001), but not between the populations (t=-0.87, p>0.05, Fig. 5). Intriguingly, root lengths of seedlings of the D12, D13, L01, L02 and L05 families largely clustered in a single group, whereas seedlings of the other families formed two distinct groups: one with root lengths > 30 mm and the other with smaller (< 30 mm roots).

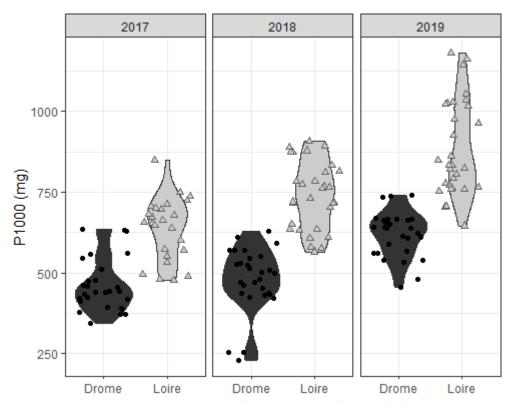


Fig. 4: Violin plots representing the density of observations of P1000 (mg) in each year (2017, 2018 and 2019) and population (Drôme in black circles and Loire in grey **triangles**). n=1-3 replicates per half-seed family. Each point or triangle represented a replicate.

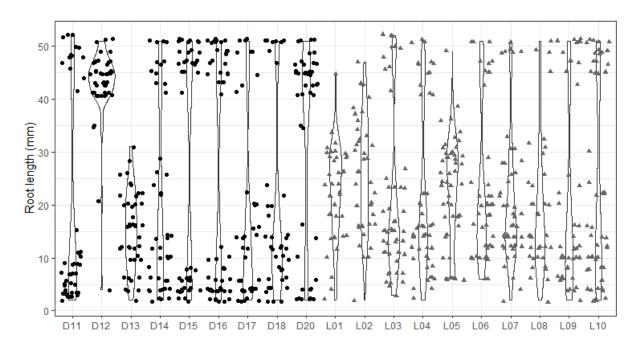


Fig. 5: Violin plots, representing the density of observations of lengths of roots of seeddlings of each family in each population (Drôme in black circles and Loire in grey triangles). n=37-52 seedlings per family. Each point or triangle represents a root length value.

Discussion:

We have morphologically described and biochemically characterized the seeds of *Populus nigra*. A close but significant different composition in seeds from 2 natural populations, led us to investigate the involved factors, and to analyze the potential consequences on germination.

Structural and biochemical characterisation of the seeds

As already mentioned, Populus nigra seeds have been classified as recalcitrant because of their rapid loss of viability under natural conditions (Gosling, 2007; Kim, 2018). Our observations of the following set of morphological and biochemical variables confirm this character. The testa surrounding the seed is very thin, and does not strongly retard-water loss from the seed (during the first 2 weeks following harvest, the seeds' water content dropped from about 60% to 15%, data not shown). They have a high water content at maturity. Their oligosaccharide content was very low. In addition, sucrose accounted for nearly all (96.6%) of the seeds' measured carbohydrates, and their raffinose and stachyose contents were low, in accordance with general reported traits of recalcitrant seeds (Steadman et al., 1996; Lipavská and Konrádová, 2004; Egea et al., 2009; Lipavská and Konrádová, 2004; Corbineau, 2012; Bishi et al., 2013; Yada et al., 2013; Wang et al., 2018). These traits may play important roles in the species' reproductive cycle, as the seeds germinate on freshly deposited sandbars, which become available for colonisation at the end of Spring through recession of the water table. On the surface of these alluvial sediments the seeds must germinate very quickly after their release in May, otherwise they will have too little time to anchor strongly enough to survive the summer and autumn flood conditions (Mahoney and Rood, 1998; Corenblit et al., 2014). Thus, rapid germination is essential for the seeds and the recalcitrant character of the *Populus* seeds is not a problem. Moreover, synthesis of complex sugars and other substances that could enable the seeds to withstand desiccation (Gösslova et al., 2001), would be a waste of energy. Conversely, high contents of sucrose may have high adaptive value as it can be rapidly converted into monosaccharides by invertases and used to meet metabolic as soon as germination is triggered. Following germination, a seed's energy reserves support the development of the seedling before it becomes autotrophic (Soriano et al., 2013; Ghaffaripour et al., 2017). In the absence of endosperm, the energy reserves are mainly stored in the cotyledons, but some may also be stored in the embryonic axis, which in some species may constitute a significant proportion of the seed mass. However, the embryonic axis accounts for a small proportion of the volume of a *Populus nigra* seed (Fig. 1E). Thus, we chose to analyse energy reserves of whole seeds rather than specific tissues.

In plants, energy is stored in lipids, carbohydrates and reserve proteins, proportions of which vary greatly among species. Lipid and starch contents may be up to 50% (e.g. in rapeseed) to almost 80% (e.g. in wheat), respectively. We found that proteins, lipids and soluble carbohydrates all contribute substantially to energy reserves of *Populus nigra* seeds (with ca. 53, 32 and about 15% contents, respectively). Their lipid contents approach those of oilseeds (e.g., 15-22, 25-50, and 30-50% of dw in soybean, sunflower, and rapeseed, respectively: Rodrigues *et al.*, 2012; Collective work, 2015).

Proteins in seed reserves play key roles, especially provision of seedlings with the amino acids required to synthesize new proteins. In accordance with their functional importance, the *Populus nigra* seeds we examined had far higher contents of storage proteins (ca. 60% of total proteins; Fig. 2), than of structural and enzymatic proteins. Moreover, seeds of both populations had similar total protein contents (Table 2) and identical storage proteins, as identified by mass spectrometry (Table 3). More specifically, levels of the main albumin,

legumin- and vicilin-like storage proteins do not seem to differ significantly between seeds of the Drôme and Loire populations. These proteins are generally the most abundant proteins in dicotyledonous seeds. Vicilin- and legumin-like proteins belong to the globulin family (respectively 7S- or 11S-globulin) presenting a multigenic character (Shi et al., 2010; Miernyk and Hajduch, 2011). This explains the presence of different isoforms identified by mass spectrometry (Table 3), and the presence of several gel bands (Fig. 2) correlated to these identifications (Teyssier et al., 2014). The electrophoretic profile is very similar to those obtained in similar analyzes carried out on conifers (Morel et al., 2014; Teyssier et al., 2014) with a single band for the multimeric vicilin-like protein. The high presence of 2S-albumin (12.7% of energy storage proteins) is consistent with the recalcitrant nature of poplar seeds, due to its hydrophilic character inducing water retention capacity in tissues (Azarkovich, 2019). We also identified a bark storage protein, representing 3.5% of the reserve proteins, which is also present in the xylem, cambium and parenchyma of poplar bark (Zhu and Coleman, 2001). In those tissues it reportedly stores carbon and nitrogen retrieved from senescing leaves, ready for use during vegetative growth in the following spring. It has been previously detected in immature poplar seeds (Zhu and Coleman, 2001), but its role in them has not been characterized. We hypothesize that this protein could be translocated into seedlings' stems, ready for use in the next leaf regeneration.

Lipid contents have been rarely assayed in non-food seeds, but at almost 20% dw in *Populus nigra* seeds they are clearly important elements of the energy reserves. They are also substantially higher than the few previously reported contents in seeds of deciduous trees: 1.6 and 13.2% in *Castanea sativa* and *Quercus rubra* seeds, respectively (Akbulut *et al.*, 2017; Pritchard 1991). Lipids are less easily mobilized during germination than proteins or carbohydrates, but they have high potential importance as reserves because they store roughly twice as much energy per unit mass (Kitajima, 1996; Soriano *et al.*, 2011). Moreover, they may be the first energy reserves degraded in the processes that support seedlings' respiration and syntheses of fundamental metabolites before they establish full autotrophic capacity (Folkes, 1970; Soriano *et al.*, 2013).

Difference in seed weight between Drôme and Loire

In all three consecutive sampling years, Loire seeds had higher masses than Drôme seeds. However, important variations in their mass were observed each year within each population. Several variables influence this mass (Castro et al., 2006). We detected a genetic effect (significant differences between families of each population, in each year; Table 2), an environmental effect (significant between-year differences in P1000 in each population; Table 2 and Fig. 4) and GxE interaction (significant between-family difference in P1000 for the same) population). Similar family effects have been previously found in other species such as oaks (González-Rodríguez et al., 2012). Effects of environmental variables on seed masses have also been addressed, and temperature is the most important according to several previous studies (Soriano et al., 2011; Lamarca et al., 2013; Dewan et al., 2018). This could at least partly explain our finding that Loire seeds had higher dw than Drôme seeds (Fig. 4), as the temperature is on average 1.8 °C warmer, according to 30-year mean data (Table 1), at the Drôme site than the Loire site. Many authors have also postulated that small seeds may be associated with fast ripening, and thus short filling phases (Fenner, 1992; Young et al., 2004, Hampton et al., 2013). Accordingly, our phenological data for the three study years indicate that on average there were 51.2 and 53.9 days, respectively between flowering and seed dehiscence in the Drôme and Loire populations. The temperature of the maternal environment during development of *Populus nigra* seeds may also significantly affect germination and seedling performance as suggested by Dewan et al. (2018). However, in contrast to sites of populations of other taxa compared in many previous studies, the difference in temperature between the Drôme and Loire environments is relatively small and does not seem to have any impact on seed quality. It would have been highly interesting to explore factors involved in between-year differences in seed weight, but further data are required. For example, soil variables govern nutrient bioavailability, which could influence seeds' masses (Castro *et al.*, 2006), but we have too little knowledge of differences in nutrient availability between the two sites to assess this possibility.

Consequences of seed size for germination and growth of juvenile seedlings

As the weight of a seed is linked to the energy reserves available as an embryo develops into a seedling, it seems reasonable to assume that a difference in mass should lead to a difference in vigour, and that seeds' sizes should correlate with their survival rates. However, the relationships are highly taxon-dependent, as demonstrated by previously reported positive and negative correlations between these parameters (González-Rodríguez et al., 2012; Rajjou et al., 2012; Zhang et al., 2015; Ghaffaripour et al., 2017; Wang et al., 2018). We observed no significant differences in three consecutive years in seedlings' germination rates, between either families or populations. Moreover, despite strong intra- and inter-family variations in seedlings' root growth, there was no significant difference in this variable between the two studied populations. The deviation from intuitive expectations of strong correlations could have been at least partly due to the optimized test conditions (Parker et al., 2006). The high uncertainty in seeds' masses associated with their very small size (0.8 ± 0.15 mg) prevented individual-level assessment of correlation between seed mass and root elongation, but we observed strong bimodality in root lengths of some families' seedlings (D11, D14-20, L03, L04 and L06-L10; Fig. 5). Thus, we hypothesized that seedlings in the low-root growth groups would have minimal probabilities of survival if the water table rapidly receded (Mahoney and Rood, 1998), and that strong initial root growth could confer substantial selective advantage in such conditions.

Moreover, the dependence of seedlings on energy reserves depends on several parameters including the efficiency of the reserves' translocation into newly formed organs and the seedlings' photosynthetic efficiency (Soriano et al., 2013), which depends on the type of cotyledon. We also found that rapid growth and acquisition of autotrophy via activation of photosynthesis in the cotyledons (which occurred within less than a day), as well as the conditions in our germination tests, may have contributed to the general absence of significant effects of seed weight and composition. These findings also corroborate the hypothesis that cotyledons' functional morphology is more strongly genetically conserved than seed weight (Zanne et al., 2005). The growth of seedlings from light seeds such as poplar seeds is generally much more strongly dependent on photosynthesis establishment than on their contents of reserves (Zhang et al., 2008). In addition, large seeds do not always fully utilize energy reserves during germination and seedling establishment (Kabeya and Sakai, 2003). For both of these reasons, seed mass is a poor predictor of germination success and seedling performance (González-Rodríguez et al., 2012), and selective pressures favouring long-distance dissemination by wind may have driven *Populus nigra*'s evolution of small seeds (Imbert and Lefevre, 2003).

Conclusion

The presented results provide the first description of the biochemical composition of *Populus nigra* seeds, and both morphological and compositional confirmation of their recalcitrant character. Moreover, the data obtained regarding two populations in contrasting environments in France reveal significant variation in their composition (intra-family, interfamily within-population and between-population) as well as environmental effects. However, despite differences in mass-in each of the study years between seeds from the Drôme and Loire populations, their germination parameters did not significantly differ, in accordance with the strong inter-family variability. These seed characteristics do not seem to be key factors for the successful recruitment and regeneration of *Populus nigra*, and we hypothesise that the main selective pressures acting on the species' reproductive systems are the needs to coordinate flowering phenology and seed dispersal with local rivers' morphohydraulic dynamics.

Acknowledgements

We gratefully acknowledge the valuable contributions of Jérome Armand, Jean-Michel Faton (Réserve Naturelle Nationale des Ramières du Val de Drôme), Michel Chantereau and Damien Hemeray (Réserve Naturelle Nationale de Saint-Mesmin), Vincent Lejeune and Rémy Gobin, the help in data collection and/or experiments provided by Christophe Borel and the BioForA and GBFor INRAé units, and the valuable assistance of Marie Pégard and Clément Cuello in statistical analysis and production of macrophotos, respectively. We also gratefully acknowledged the helpful comments provided by Drs Françoise Corbineau, Marie-Anne Lelu-Walter and Luc Paques.

Supplementary material

Supplementary Table 1: Maturity (number of days between flowering and seed release) and date of harvesting seeds in each study year from 10 trees of both the Drôme population (D11-D21) and Loire population (L01-L10). a: not determined.

Supplementary Table 2: P1000 (mg) values obtained in 2017, 2018 and 2019 of *Populus nigra* family seeds from 20 trees of the Drôme population (D11-D21) and Loire population (L01-L10). n=3 per half-seed family.

Supplementary Fig. 1: Biochemical composition (carbohydrates, lipids and proteins contents) of seeds of each family. Each black point (Drôme population) or grey triangle (Loire population) represents a replicate (3-5 replicates per family).

Conflict of interest disclosure

The authors of this article declare that they have no financial conflict of interest with the content of this article.

References

- **Akbulut M, Bozhuyuk MR, Ercisli S, Skender A and Sorkheh K** (2017) Chemical composition of seed propagated chestnut genotypes from northeastern Turkey *Notulae Botanicae Horti Agrobotanici Cluj-Napoca* **45**,425-430.
- **Azarkovich MI** (2019) Protein complex as indicator of seed recalcitrance *American Journal of Biomedical Science & Research* **6**,131-132.
- Barsoum N, Muller E and Skot L (2004) Variations in levels of clonality among *Populus nigra* L. stands of different ages *Evolutionary Ecology* **18**,601-624.
- **Bates D, Mächler M, Bolker B and Walker S** (2014) Fitting linear mixed-effects models using Ime4 *Journal of Statistical Software*.
- Bishi SK, Kumar L, Dagla MC, Mahatma MK, Rathnakumar AL, Lalwani HB and Misra JB (2013) Characterization of Spanish peanut germplasm (*Arachis hypogaea* L.) for sugar profiling and oil quality *Industrial Crops and Products* **51**,46-50.
- **Bonner F** (2008) Storage of seed, pp. 85-96. *In* Bonner F and Karrfalt R (Ed.) *The woody plant seed manual* Vol. 727. United States Department of Agriculture, Forest Service.
- **Bourgeois B and González E** (2019) Pulses of seed release in riparian Salicaceae coincide with high atmospheric temperature *River Research and Applications* **35**,1590-1596.
- **Castro J, Hodar J and Gomez J** (2006), pp. 397-427. *In* Basra AS (Ed.) *Handbook of Seed Science and Technology*. New York. Food Products Press.
- Chenault N, Arnaud-Haond S, Juteau M, Valade R, Almeida JL, Villar M, Bastien C and Dowkiw A (2011) SSR-based analysis of clonality, spatial genetic structure and introgression from the Lombardy poplar into a natural population of *Populus nigra* L. along the Loire River *Tree Genetics and Genomes* **7**,1249-1262.
- **Cheng Y-S, Zheng Y and VanderGheynst JS** (2011) Rapid quantitative analysis of lipids using a colorimetric method in a microplate format *Lipids* **46**,95-103.
- Collective work (2015) The world of food grains, pp. 1976. Academic press, United kindom.
- **Corbineau F** (2012) Markers of seed quality: from present to future *Seed Science Research* **22**,S61-S68.
- Corenblit D, Steiger J, González E, Gurnell AM, Charrier G, Darrozes J, Dousseau J, Julien F, Lambs L, Larrue S, Roussel S, F V and Voldoire O (2014) The biogeomorphological life cycle of poplars during the fluvial biogeomorphological succession: a special focus on *Populus nigra* L. *Earth Surface Processes and Landforms* **39**,546-563.
- Dewan S, Vander Mijnsbrugge K, De Frenne P, Steenackers M, Michiels B and Verheyen K (2018) Maternal temperature during seed maturation affects seed germination and timing of bud set in seedlings of European black poplar *Forest Ecology and Management* **410**,126-135.
- **Dronne S, Label P and Lelu M-A** (1997) Desiccation decreases abscisic acid content in hybrid larch (*Larix* × *leptoeuropaea*) somatic embryos. *Physiologia Plantarum* **99**,433-438
- **Egea G, González-Real MM, Baille A, Nortes PA, Sánchez-Bel P and Domingo R** (2009) The effects of contrasted deficit irrigation strategies on the fruit growth and kernel quality of mature almond trees *Agricultural Water Management* **96**,1605-1614.
- **Fady B, Cottrell J, Ackzell L, Alia R, Muys B, Prada A and González-Martínez S** (2015) Forests and global change: what can genetics contribute to the major forest management and policy challenges of the twenty-first century? *Regional Environmental Change* **16**.
- **Fenner M** (1992) Environmental influences on seed size and composition *Horticultural Reviews* **13**,183-213.

- **Folkes BF** (1970) The physiology of the synthesis of amino acids and their movement into the seed proteins of plants *Proc Nutr Soc* **29**,12-20.
- **Foussadier R** (1998) Initiation des successions végétales dans les lits endigués des cours d'eau alpins. Inluence des paramètres abiotiques sur la régénération des salicacées. Université de Grenoble, France.
- Gautier F, Label P, Eliášová K, Leplé J-C, Motyka V, Boizot N, Vondráková Z, Malbeck J, Trávníčková A, Le Metté C, Lesage-Descauses M-C, Lomenech A-M, Trontin J-F, Costa G, Lelu-Walter M-A and Teyssier C (2019) Cytological, biochemical and molecular events of the embryogenic state in Douglas-fir (*Pseudotsuga menziesii* [Mirb.]) Frontiers in Plant Science 10.
- **Ghaffaripour S, Van den Bilcke N and Samson R** (2017) The importance of seed reserve on performance and breeding of tamarind seedlings *Scientia Horticulturae* **222**,145-152.
- **González-Rodríguez V, Barrio IC and Villar R** (2012) Within-population variability influences early seedling establishment in four Mediterranean oaks *Acta Oecologica* **41**,82-89.
- **González E, Bourgeois B, Masip A and Sher AA** (2016) Trade-offs in seed dispersal strategies across riparian trees: The how matters as much as the when *River Research and Applications* **32**,786-794.
- Gosling P (2007) Raising trees and shrubs from seeds. Practice guide. Forestry Commission.
- Gösslová M, Svobodová H, Lipavská H, Albrechtová J and Vreugdenhil D (2001) Comparing carbohydrate status during norway spruce seed development and somatic embryo formation *In Vitro Cellular & Developmental Biology Plant* **37**,24-28.
- **Greulich S, Chevalier R and Villar M** (2019) Soil seed banks in the floodplain of a large river: A test of hypotheses on seed bank composition in relation to flooding and established vegetation *Journal of Vegetation Science* **30**,732-745.
- **Guilloy-Froget H, Muller E, Barsoum N and Hughes FMM** (2002) Dispersal, germination, and survival of *Populus nigra* L. (Salicaceae) in changing hydrologic conditions *Wetlands* **22**,478-488.
- Hampton JG, Boelt B, Rolston MP and Chastain TG (2013) Effects of elevated CO₂ and temperature on seed quality *The Journal of agricultural science* **151**,154-162.
- **Imbert E and Lefevre F, Lefèvre** (2003) Dispersal and gene flow of Populus nigra (Salicaceae) along a dynamic river system *Journal of Ecology* **91**,447-456.
- **Kabeya D and Sakai S** (2003) The role of roots and cotyledons as storage organs in early stages of establishment in *Quercus crispula*: a quantitative analysis of the nonstructural carbohydrate in cotyledons and roots *Annals of Botany* **92**,537-545.
- **Karrenberg S, Edwards PJ and Kollmann J** (2002) The life history of Salicaceae living in the active zone of floodplains *Freshwater Biology* **47**,733-748.
- **Karrenberg S and Suter M** (2003) Phenotypic trade-offs in the sexual reproduction of Salicaceae from flood plains *American Journal of Botany* **90**,749-754.
- **Kim DH** (2018) Extending *Populus* seed longevity by controlling seed moisture content and temperature *PLoS ONE* **13**,e0203080-e0203080.
- **Kitajima K** (1996) Cotyledon functional morphology, patterns of seed reserve utilization and regeneration niches of tropical tree seedlings, pp. 193-210. *In* Swaine and Md B (Ed.) *The Ecology of Tropical Forest Tree Seedlings*. Parthenon, Carnforth, UK.
- **Kondolf GM, Piégay H and Landon N** (2007) Changes in the riparian zone of the lower Eygues River, France, since 1830 *Landscape Ecology* **22**,367-384.

- Lamarca EV, Prataviera JS, Borges IF, Delgado LF, Teixeira CC, Camargo MBPd, Faria JMR and Barbedo CJ (2013) Maturation of *Eugenia pyriformis* seeds under different hydric and thermal conditions *Anais da Academia Brasileira de Ciências* 85,223-233.
- **Lê S, Josse J and Husson F** (2008) FactoMineR: An R package for multivariate analysis *Journal* of Statistical Software **25**,1-18.
- Lefèvre F, Barsoum N, Heinze B, Kajba D, Rotach P, de Vries SMG and Turok J (2001) EUFORGEN Technical Bulletin: In situ conservation of *Populus nigra International Plant Genetic Resources*,58.
- **Lipavská H and Konrádová H** (2004) Somatic embryogenesis in conifers: The role of carbohydrate metabolism *In Vitro Cellular & Developmental Biology Plant* **40**,23-30
- **Mahoney JM and Rood SB** (1998) Streamflow requirements for cottonwood seedling recruitment: an integrative model *Wetlands* **18**,634-645.
- Michalak M, Plitta BP, Tylkowski T, Chmielarz P and Suszka J (2015) Desiccation tolerance and cryopreservation of seeds of black poplar (*Populus nigra* L.), a disappearing tree species in Europe *European Journal of Forest Research* **134**,53-60.
- Miernyk JA and Hajduch M (2011) Seed proteomics Journal of Proteomics 74,389-400.
- Morel A, Trontin J-F, Corbineau F, Lomenech A-M, Beaufour M, Reymond I, Le Metté C, Ader K, Harvengt L, Cadene M, Label P, Teyssier C and Lelu-Walter M-A (2014) Cotyledonary somatic embryos of *Pinus pinaster* Ait. most closely resemble fresh, maturing cotyledonary zygotic embryos: biological, carbohydrate and proteomic analyses *Planta* 240,1075-1095.
- Muller C, Teissier Du Cros E, Laroppe E and H. D (1982) Conservation pendant 5 ans de graines de peupliers noirs (*Populus nigra* L.) *Annales des Sciences Forestières* **39**,179-185.
- **Nilsson C, Reidy CA, Dynesius M and Revenga C** (2005) Fragmentation and flow regulation of the world's large river systems *Science* **308**,405-408.
- **Parker WC, Noland TL and Morneault AE** (2006) The effects of seed mass on germination, seedling emergence, and early seedling growth of eastern white pine (*Pinus strobus* L.) *New Forests* **32**,33-49.
- Pawłowski TA, Klupczyńska EA, Staszak AM and Suszka J (2019) Proteomic analysis of black poplar (*Populus nigra* L.) seed storability *Annals of Forest Science* **76**,104.
- Rajjou L, Duval M, Gallardo K, Catusse J, Bally J, Job C and Job D (2012) Seed germination and vigor *Annual Review of Plant Biology* **63**,507-533.
- Roberts EH (1973) Predicting the storage life of seeds Seed Science Technology 1,499-514.
- Rodrigues IM, Coelho JFJ and Carvalho MGVS (2012) Isolation and valorisation of vegetable proteins from oilseed plants: Methods, limitations and potential *Journal of Food Engineering* **109**,337-346.
- **Shi J, Zhen Y and Zheng R-H** (2010) Proteome profiling of early seed development in *Cunninghamia lanceolata* (Lamb.) Hook *Journal of Experimental Botany* **61**,2367-2381
- **Soriano D, Huante P, Gamboa-de Buen A and Orozco-Segovia A** (2013) Seed reserve translocation and early seedling growth of eight tree species in a tropical deciduous forest in Mexico *Plant Ecology* **214**,1361-1375.
- Soriano D, Orozco-Segovia A, Márquez-Guzmán J, Kitajima K, Gamboa-de Buen A and Huante P (2011) Seed reserve composition in 19 tree species of a tropical deciduous forest in Mexico and its relationship to seed germination and seedling growth *Annals of Botany* **107**,939-951.
- **Stanton B and Villar M** (1996) Controlled reproduction of *Populus*, pp. 113-138. *In* Stettler RF, Bradshaw HD, Heilman PE, and Hinckley TM (Ed.) *Biology of Populus and its*

- implications for management and conservation. Ottawa, Ontario, Canada. NRC Research Press.
- **Steadman KJ, Pritchard HW and Dey PM** (1996) Tissue-specific soluble sugars in seeds as indicators of storage category *Annals of Botany* **77**,667-674.
- **Stella JC, Battles JJ, Orr BK and McBride JR** (2006) Synchrony of seed dispersal, hydrology and local climate in a semi-arid river reach in California *Ecosystems* **9**,1200-1214.
- Suszka J, Plitta BP, Michalak M, Bujarska-Borkowska B, Tylkowski T and Chmielarz P (2014)
 Optimal seed water content and storage temperature for preservation of *Populus nigra* L. germplasm *Annals of Forest Science* **71**,543-549.
- **Teyssier C, Grondin C, Bonhomme L, Lomenech A-M, Vallance M, Morabito D, Label P and Lelu-Walter M-A** (2011) Increased gelling agent concentration promotes somatic embryo maturation in hybrid larch (*Larix* × *eurolepsis*): a 2-DE proteomic analysis *Physiologia Plantarum* **141**,152-165.
- Teyssier C, Maury S, Beaufour M, Grondin C, Delaunay A, Le Metté C, Ader K, Cadene M, Label P and Lelu-Walter M-A (2014) In search of markers for somatic embryo maturation in hybrid larch (*Larix* × *eurolepis*): global DNA methylation and proteomic analyses *Physiologia Plantarum* **150**,271-291.
- Van Splunder I, Coops H, Voesenek L and Blom C (1995) Establishment of alluvial forest species in floodplains: the role of dispersal timing, germination characteristics and water level fluctuations *Acta Botanica Neerlandica* 44,269-278.
- Vanden-Broeck A, Villar M, Van Bockstaele E and Van Slycken J (2005) Natural hybridization between cultivated poplars and their wild relatives: evidence and consequences for native poplar populations *Annals of Forest Science* **62**,601-613.
- **Vanden Broeck A, Cox K and Villar M** (2012) Natural hybridization and potential seed set of sympatric *Populus nigra* and *Populus x canadensis* along the river IJzer in Flanders *Plant Ecology and Evolution* **145**,341-349.
- Wang L, Patrick JW and Ruan Y-L (2018) Live long and prosper: Roles of sugar and sugar polymers in seed vigor *Molecular Plant* 11,1-3.
- Wintenberger CL, Rodrigues S, Greulich S, Bréhéret JG, Jugé P, Tal M, Dubois A and Villar M (2019) Control of non-migrating bar morphodynamics on survival of *Populus nigra* seedlings during floods *Wetlands* **39**,275-290.
- **Yada S, Huang G and Lapsley K** (2013) Natural variability in the nutrient composition of California-grown almonds *Journal of Food Composition and Analysis* **30**,80–85.
- **Young LW, Wilen RW and Bonham-Smith PC** (2004) High temperature stress of *Brassica napus* during flowering reduces micro- and megagametophyte fertility, induces fruit abortion, and disrupts seed production *Journal of Experimental Botany* **55**,485-495.
- **Zanne AE, Chapman CA and Kitajima K** (2005) Evolutionary and ecological correlates of early seedling morphology in East African trees and shrubs *American Journal of Botany* **92**,972-978.
- **Zhang H, Wang W-Q, Liu S-J, Møller IM and Song S-Q** (2015) Proteome analysis of poplar seed vigor *PLoS ONE* **10**,e0132509.
- **Zhang H, Zhou D, Matthew C, Wang P and Zhen W** (2008) Photosynthetic contribution of cotyledons to early seedling development in *Cynoglossum divaricatum* and *Amaranthus retroflexus New Zealand Journal of Botany* **46**,39-48.
- **Zhu B and Coleman GD** (2001) The poplar bark storage protein gene (*Bspa*) promoter is responsive to photoperiod and nitrogen in transgenic poplar and active in floral

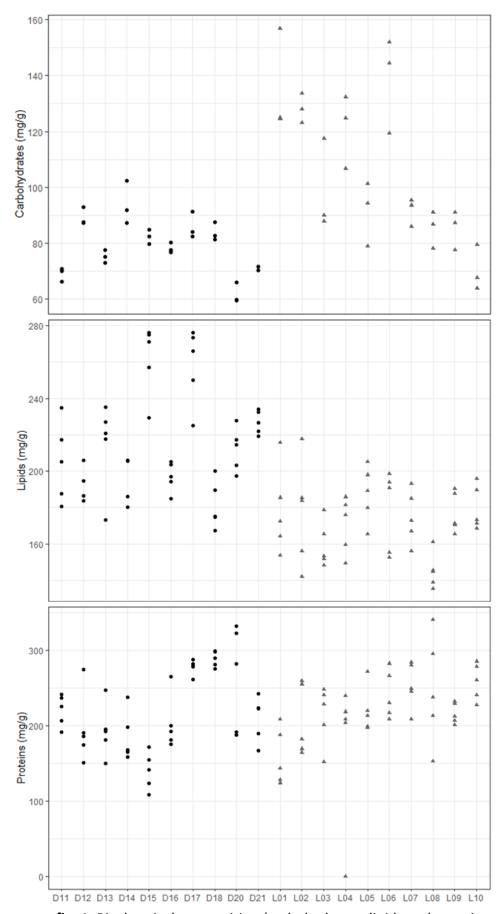
tissues, immature seeds and germinating seeds of transgenic tobacco *Plant Molecular Biology* **46**,383-394.

Zsuffa L (1974) The Genetics of *Populus nigra* L. *Annales Forestales* **6**,29-53.

Supplementary material

Supplementary table 1: Maturity (number of days between flowering and seed release) and date of harvesting seeds in each study year from 10 trees of both the Drôme population (D11-D21) and Loire population (L01-L10). a: not determined.

Tree	Maturity 2017	Maturity 2018	Maturity 2019	Harvest date, 2017	Harvest date, 2018	Harvest date, 2019
D11	39	45	40	21-Apr	25 Apr.	26 Apr.
D12	52	54	51	04-May	09-May	9-May
D13	52	54	51	04-May	09-May	9-May
D14	52	54	51	04-May	09-May	9-May
D15	51	54	50	03-May	09-May	10-May
D16	51	54	50	03-May	09-May	10-May
D17	51	54	50	03-May	09-May	10-May
D18	52	54	51	04-May	09-May	9-May
D20	51	54	50	03-May	09-May	10-May
D21	52	54	n.d. a	04-May	09-May	9-May
L01	54	38	56	10-May	13-May	16-May
L02	61	44	62	30-May	13-May	22-May
L03	49	38	56	05-May	13-May	16-May
L04	60	44	56	10-May	13-May	16-May
L05	60	44	62	30-May	13-May	22-May
L06	59	42	62	10-May	14-May	22-May
L07	59	42	62	29-May	14-May	22-May
L08	59	42	62	29-May	14-May	22-May
L09	71	42	62	29-May	14-May	22-May
L10	60	44	56	30-May	13-May	16-May



Supplementary fig. 1: Biochemical composition (carbohydrates, lipids and proteins contents)

of seeds of each family. Each black point (Drôme population) or grey triangle (Loire population) represents a replicate (3-5 replicates per family).

Supplementary Table 2: P1000 (mg) values obtained in 2017, 2018 and 2019 of *Populus nigra* family seeds from 20 trees of the Drôme population (D11-D21) and Loire population (L01-L10). n=3 per half-seed family.

Genetic population	Tree ID	Replicate	Year	P1000 (mg)
Drôme	D12	D12A	2017	419.6
Drôme	D12	D12B	2017	433.42
Drôme	D12	D12C	2017	459.34
Drôme	D13	D13A	2017	462.62
Drôme	D13	D13B	2017	477.48
Drôme	D13	D13C	2017	444.26
Drôme	D14	D14A	2017	635.86
Drôme	D14	D14B	2017	631.42
Drôme	D14	D14C	2017	630.3
Drôme	D15	D15A	2017	510.78
Drôme	D15	D15B	2017	438.76
Drôme	D15	D15C	2017	423.24
Drôme	D16	D16A	2017	410.8
Drôme	D16	D16B	2017	441.94
Drôme	D16	D16C	2017	475.28
Drôme	D17	D17A	2017	388.02
Drôme	D17	D17B	2017	393.86
Drôme	D17	D17C	2017	378.06
Drôme	D18	D18A	2017	560.86
Drôme	D18	D18B	2017	556.86
Drôme	D18	D18C	2017	545.64
Drôme	D19	D19A	2017	344.0
Drôme	D20	D20A	2017	455.32
Drôme	D20	D20B	2017	418.0
Drôme	D20	D20C	2017	439.56
Drôme	D21	D21A	2017	372.78
Drôme	D21	D21B	2017	371.04
Drôme	D21	D21C	2017	390.02
Loire	L01	L01A	2017	706.00
Loire	L01	LO1B	2017	736.52
Loire	L01	L01C	2017	711.8
Loire	L02	L02A	2017	655.54
Loire	L03	L03A	2017	663.02
Loire	L03	L03B	2017	678.58
Loire	L03	L03C	2017	724.46
Loire	L04	L04A	2017	652.6
Loire	L04	L04B	2017	672.06
Loire	L04	L04C	2017	638.36
Loire	L05	L05A	2017	682.0

Loire	L05	L05B	2017	698.54
Loire	L05	L05C	2017	700.56
Loire	L06	L06A	2017	480.74
Loire	L06	L06B	2017	495.5
Loire	L06	L06C	2017	489.34
Loire	L07	L07A	2017	477.04
Loire	L08	L08A	2017	646.24
Loire	L08	L08B	2017	749.22
Loire	L08	L08C	2017	531.82
Loire	L09	L09A	2017	600.76
Loire	L10	L10A	2017	849.12
Loire	L11	L11A	2017	570.68
Loire	L11	L11B	2017	573.18
Loire	L11	L11C	2017	550.3
Drôme	D11	D11A	2018	627.9
Drôme	D11	D11B	2018	610.88
Drôme	D11	D11C	2018	593.14
Drôme	D12	D12A	2018	452.18
Drôme	D12	D12B	2018	462.94
Drôme	D12	D12C	2018	460.96
Drôme	D13	D13A	2018	424.04
Drôme	D13	D13A	2018	436.18
Drôme	D13	D13B	2018	421.26
Drôme	D13	D13C D14A	2018	570.88
Drôme	D14	D14A D14B	2018	571.5
Drôme	D14	D146 D14C	2018	
		D14C D15A		569.86 514.52
Drôme	D15		2018	
Drôme	D15	D15B	2018	508.6
Drôme Drâma	D15	D15C	2018	497.9
Drôme	D16	D16A	2018	253.3
Drôme	D16	D16B	2018	253.8
Drôme Drâma	D16	D16C	2018	227.8
Drôme	D17	D17A	2018	480.12
Drôme	D17	D17B	2018	471.38
Drôme	D17	D17C	2018	471.32
Drôme	D18	D18A	2018	501.06
Drôme	D18	D18B	2018	526.84
Drôme	D18	D18C	2018	522.08
Drôme	D20	D20A	2018	529.02
Drôme	D20	D20B	2018	551.12
Drôme	D20	D20C	2018	546.32
Drôme	D21	D21A	2018	434.06
Drôme	D21	D21B	2018	431.66
Drôme	D21	D21C	2018	435.6
Loire	L01	L01A	2018	774.98
Loire	L01	LO1B	2018	768.72
Loire	L01	L01C	2018	761.06
Loire	L02	L02A	2018	878.86

Loire	L02	LO2B	2018	875.16
Loire	L02	L02C	2018	875.24
Loire	L03	L03A	2018	782.86
Loire	L03	L03B	2018	765.02
Loire	L03	L03C	2018	785.02
Loire	L04	L04A	2018	650.432
Loire	L04	LO4B	2018	635.6
Loire	L04	L04C	2018	630.76
Loire	L05	L05A	2018	811.26
Loire	L05	L05B	2018	815.42
Loire	L05	L05C	2018	833.1
Loire	L06	L06A	2018	609.02
Loire	L06	L06B	2018	634.06
Loire	L06	L06C	2018	608.58
Loire	L07	L07A	2018	565.38
Loire	L07	LO7B	2018	577.5
Loire	L07	L07C	2018	580.7
Loire	L08	L08A	2018	718.5
Loire	L08	L08B	2018	714.98
Loire	L08	L08C	2018	730.94
Loire	L09	L09A	2018	720.66
Loire	L09	LO9B	2018	704.22
Loire	L09	L09C	2018	716.68
Loire	L10	L10A	2018	908.14
Loire	L10	L10B	2018	891.72
Loire	L10	L10C	2018	890.42
Drôme	D11	D11A	2019	640.86
Drôme	D11	D11B	2019	621.7
Drôme	D11	D11C	2019	612.9
Drôme	D12	D12A	2019	538.56
Drôme	D12	D12B	2019	533.76
Drôme	D12	D12C	2019	538.34
Drôme	D13	D13A	2019	662.54
Drôme	D13	D13B	2019	665.98
Drôme	D13	D13C	2019	669.7
Drôme	D14	D14A	2019	736.72
Drôme	D14	D14B	2019	740.02
Drôme	D14	D14C	2019	734.5
Drôme	D15	D15A	2019	588.26
Drôme	D15	D15B	2019	566.18
Drôme	D15	D15C	2019	561.76
Drôme	D16	D16A	2019	478.88
Drôme	D17	D17A	2019	662.42
Drôme	D17	D17B	2019	658.38
Drôme	D17	D17C	2019	640.92
Drôme	D18	D18A	2019	667.26
Drôme	D18	D18B	2019	637.46
Drôme	D18	D18C	2019	667.44

Drôme	D19	D19A	2019	650.04
Drôme	D19	D19B	2019	608.6
Drôme	D19	D19C	2019	639.22
Drôme	D20	D20A	2019	608.96
Drôme	D20	D20B	2019	561.7
Drôme	D20	D20C	2019	455.1
Loire	L01	L01A	2019	1145.2
Loire	L01	LO1B	2019	1182.02
Loire	L01	L01C	2019	1163.9
Loire	L02	L02A	2019	1029.14
Loire	L02	LO2B	2019	1036.4
Loire	L02	L02C	2019	1053.3
Loire	L03	L03A	2019	820.16
Loire	L03	L03B	2019	824.68
Loire	L03	L03C	2019	848.32
Loire	L04	L04A	2019	770.4
Loire	L04	LO4B	2019	777.18
Loire	L04	L04C	2019	767.0
Loire	L05	L05A	2019	977.42
Loire	L05	L05B	2019	965.5
Loire	L05	L05C	2019	926.12
Loire	L06	L06A	2019	793.82
Loire	L06	L06B	2019	759.04
Loire	L06	L06C	2019	804.94
Loire	L07	L07A	2019	704.98
Loire	L07	L07B	2019	645.98
Loire	L07	L07C	2019	707.76
Loire	L08	L08A	2019	861.04
Loire	L08	L08B	2019	832.8
Loire	L08	L08C	2019	833.9
Loire	L09	L09A	2019	753.4
Loire	L09	L09B	2019	763.82
Loire	L09	L09C	2019	759.26
Loire	L10	L10A	2019	1025.06
Loire	L10	L10B	2019	1015.68
Loire	L10	L10C	2019	1022.14